FEDERAL POVERTY THRESHOLD United **SNAPSHOT Heartland United Way Minimum Wage** \$9.00 Daily Weekly Annually \$72.00* \$360.00* \$18,720.00^{*} Two Adults (Under 65), 2 Re-Single Adult (Under 65) lated Children Under 18 \$12,752** \$24,858** Two Adults (Under 65), 3 Related Children Under 18 Two Adults (Under 65) \$16,414** \$24,944** Single Adult (Aged 65 or Older) Two Adults (Aged 65 or Older) \$11,756*" \$14,816** Two Adults (Aged 65 or Older), One Dependent Under 18

\$16,831**

For more information on poverty statistics in Hall, Hamilton, Howard, or Merrick counties, contact the Heartland United Way at 308.382.2675, or visit us at heartlandunitedway.org

NEBRASKA CHILDHOOD POVERTY

SNAPSHOT

Births to females ages 10-17*



Low birthweights*



1,874 births

Children without health insurance*



26,551 children

Children enrolled in Medicaid and CHIP*



161,530 children

Child food insecurity*



86,125 (18.3%) of all children in 2014

SNAP participation among children*



88,525 (18.5%) of all children

Children eligible for free and reduced meals*



146,012 (42.1%) of all schoolenrolled children for 2014/15 academic year

3- and 4-year-olds enrolled in schools



23,699 (44.4%) of all 3-4 year olds

Child maltreatment*



3,725 children **7.9** per **1,000** youth

State wards*



Children in out-of-home care*



Youth arrests ages 17 & under*



For more information on poverty statistics in Hall, Hamilton, Howard, or Merrick counties, contact the Heartland United Way at 308.382.2675, or visit us at heartlandunitedway.org



Heartland United Way

HUW COUNTY CHILDHOOD POVERTY

SNAPSHOT

Heartland United Way county children face these realities:

Births to females ages 10-17*



Low birthweights*



90 births in 2016

Children without health insurance*



1,673 children in 2015

Children enrolled in Medicaid and CHIP*



Child food insecurity*



4,140 of all children in 2015

SNAP participation among children*



Children eligible for free and reduced meals*



8,489 of all school-enrolled children for 2015/16 academic year

3- and 4-year-olds enrolled in schools



1,182 of all 3-4 year olds between 2011-2015

Child maltreatment*



127 children 5 per 1,000 youth in 2016

State wards*

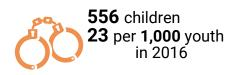


302 children 12 per 1,000 youth in 2016

Children in out-of-home care*



Youth arrests ages 17 & under*






Heartland United Way

For more information on poverty statistics in Hall, Hamilton, Howard, or Merrick counties, contact the Heartland United Way at 308.382.2675, or visit us at heartlandunitedway.org



Heartland United Way



*Statistics for Hall County taken from University of Washington. (2010). Self-Sufficiency Standard Tables [Excel]. Nebraska. Retrieved from http:// selfsufficiencystandard.org/nebraska

FEDERAL POVERTY THRESHOLD HALL COUNTY



POVERTY IN HALL COUNTY FOR FAMILIES, CHILDREN, AND ELDERLY

	Population Total ¹	People In Poverty ¹	Percentage In Poverty ¹
Children 17 & Under	16,214	3,572	21.8%
18 to 64 year-olds	35,673	4,508	12.6%
65 years and older	8,098	895	10.6%

GENERAL POPULATION



There are **61,105** people in Hall County².

- 12.6% of all 18 to 64 year olds live below the poverty line³
- 51.7% of those actively employed live in povertv
- **368** married-couples live below the poverty level³

FAMILIES



Over **15,084**³ families live in Hall County.

- **1,840** families live below the poverty level³ \Diamond
- 1,014 of those have 1 \Diamond or 2 children³
- 445 families with 3 to 4 kids live below the poverty level³

ELDERLY



6.1% of the 2,720 elderly (65+) householders live below the poverty line³



Of 3,694 householders 65+, 9.5% receive SSI benefits and are still below the poverty level³

40.2% of all grandparents living in Hall County are responsible for grandchildren under 18 years of age⁵

¹U.S. Census Bureau. (2016). POVERTY STATUS IN THE PAST 12 MONTHS. 2012-2016 American Community Survey 5-Year Estimates.
 ²U.S. Census Bureau. (2016). AGE AND SEX. 2012-2016 American Community Survey 5-Year Estimates.
 ³U.S. Census Bureau. (2016). POVERTY STATUS IN THE PAST 12 MONTHS OF FAMILIES. 2012-2016 American Community Survey 5-Year Estimates.
 ⁴U.S. Census Bureau. (2016). EMPLOYMENT STATUS IN THE PAST 12 MONTHS OF FAMILIES. 2012-2016 American Community Survey 5-Year Estimates.
 ⁴U.S. Census Bureau. (2016). EMPLOYMENT STATUS. 2012-2016 American Community Survey 5-Year Estimates.
 ⁵U.S. Census Bureau. (2016). SELECTED SOCIAL CHARACTERISTICS IN THE UNITED STATES. 2012-2016 American Community Survey 5-Year Estimates.

5

HALL COUNTY CHILDHOOD POVERTY

SNAPSHOT

Births to females ages 10-17*



Low birthweights*



74 births 7.6% of all births

Children without health insurance*



1,288 children **7.6%** of all county youth

Children enrolled in Medicaid and CHIP*



7,687 children **45.3%** of all county youth

Child food insecurity*



3,140 (19.1%) of all children in 2015

SNAP participation among children*



4,042 (23.8%) of all children

Children eligible for free and reduced meals*



7,092 (59.1%) of all schoolenrolled children for 2015/16 academic year

3- and 4-year-olds enrolled in schools



909 (49.9%) of all 3-4 year olds

Child maltreatment*



106 children **6.3** per **1,000** youth

State wards*



Children in out-of-home care*



Youth arrests ages 17 & under*




For more information on poverty statistics in Hall, Hamilton, Howard, or Merrick counties, contact the Heartland United Way at 308.382.2675, or visit us at heartlandunitedway.org



Heartland United Way



Heartland United Way



*Statistics for Hamilton County taken from University of Washington. (2010). Self-Sufficiency Standard Tables [Excel]. Nebraska. Retrieved from http:// selfsufficiencystandard.org/nebraska

FEDERAL POVERTY THRESHOLD HAMILTON COUNTY



POVERTY IN HAMILTON COUNTY FOR FAMILIES, CHILDREN, AND ELDERLY

	Population Total ¹	People In Poverty ¹	Percentage In Poverty ¹
Children 17 & Under	2,186	315	14.4%
18 to 64 year-olds	5,206	414	8.0%
65 years and older	1,547	75	4.8%

GENERAL POPULATION



There are 9,118 people in Hamilton County².

- 8.0% of all 18 to 64 year olds live below the poverty line³
- 60.8% of those actively employed live in povertv
- 82 married-couples live below the poverty level³

FAMILIES



Over **2,646**³ families live in Hamilton County.

- **201** families live below the poverty level³ \Diamond
- 142 of those have 1 or \Diamond 2 children³
- 40 families with 3 to 4 kids live below the poverty level³

ELDERLY



2.2% of the 579 elderly (65+) householders are living alone live below the poverty line³





2.2% of 762 householders 65+ receive SSI benefits and are still below the poverty level³

78.6% of all grandparents living in Hamilton County are responsible for grandchildren under 18 years of age⁵

¹U.S. Census Bureau. (2016). POVERTY STATUS IN THE PAST 12 MONTHS. 2012-2016 American Community Survey 5-Year Estimates.
 ²U.S. Census Bureau. (2016). AGE AND SEX. 2012-2016 American Community Survey 5-Year Estimates.
 ³U.S. Census Bureau. (2016). POVERTY STATUS IN THE PAST 12 MONTHS OF FAMILIES. 2012-2016 American Community Survey 5-Year Estimates.
 ⁴U.S. Census Bureau. (2016). EMPLOYMENT STATUS IN THE PAST 12 MONTHS OF FAMILIES. 2012-2016 American Community Survey 5-Year Estimates.
 ⁴U.S. Census Bureau. (2016). EMPLOYMENT STATUS. 2012-2016 American Community Survey 5-Year Estimates.
 ⁵U.S. Census Bureau. (2016). SELECTED SOCIAL CHARACTERISTICS IN THE UNITED STATES. 2012-2016 American Community Survey 5-Year Estimates.

HAMILTON COUNTY CHILDHOOD POVERTY

SNAPSHOT

Births to females ages 10-17*



Low birthweights*



8 births 6.8% of all births

Children without health insurance*



130 children **5.6%** of all county youth

Children enrolled in Medicaid and CHIP*



489 children **20.9%** of all county youth

Child food insecurity*



410 (18.2%) of all children in 2015

SNAP participation among children*



196 (8.4%) of all children

Children eligible for free and reduced meals*



538 (34.2%) of all school-enrolled children for 2015/16 academic year

3- and 4-year-olds enrolled in schools



82 (40.2%) of all 3-4 year olds

Child maltreatment*



6 children 2.7 per 1,000 youth

State wards*



Children in out-of-home care*



Youth arrests ages 17 & under*



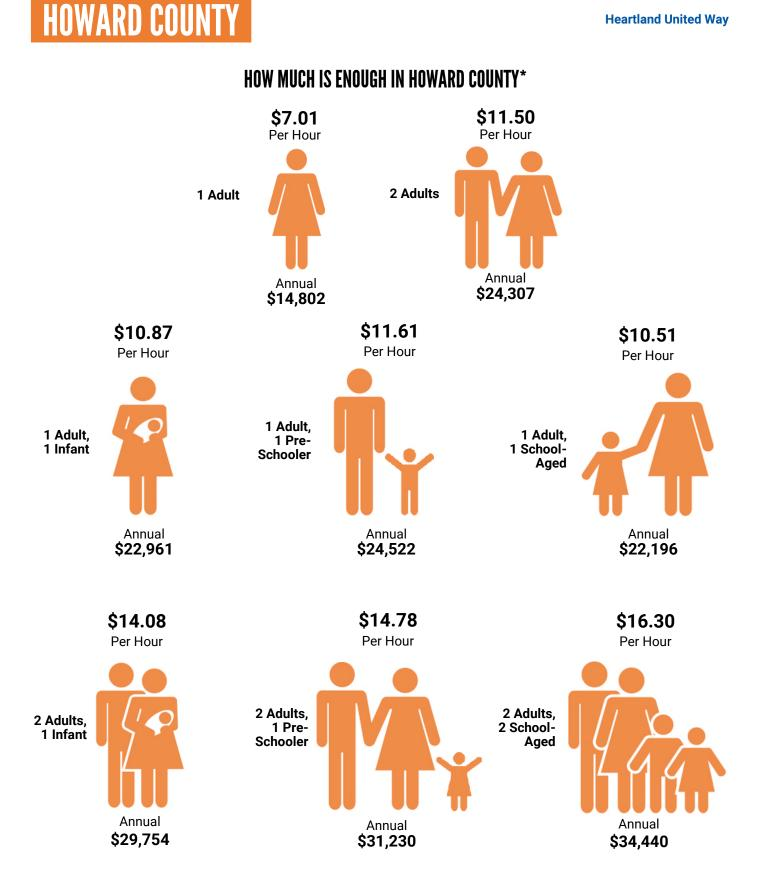
For more information on poverty statistics in Hall, Hamilton, Howard, or Merrick counties, contact the Heartland United Way at 308.382.2675, or visit us at heartlandunitedway.org



Heartland United Way



Heartland United Way



*Statistics for Howard County taken from University of Washington. (2010). Self-Sufficiency Standard Tables [Excel]. Nebraska. Retrieved from http:// selfsufficiencystandard.org/nebraska

FEDERAL POVERTY THRESHOLD



HOWARD COUNTY

POVERTY IN HOWARD COUNTY FOR FAMILIES, CHILDREN, AND ELDERLY

	Population Total ¹	People In Poverty ¹	Percentage In Poverty ¹
Children 17 & Under	1,494	176	11.9%
18 to 64 year-olds	3,539	303	8.6%
65 years and older	1,306	122	9.3%

GENERAL POPULATION



There are 6,365 people in Howard County².

- 8.6% of all 18 to 64 year olds live below the poverty line³
- 55.9% of those actively employed live in poverty4
- 65 married-couples live below the poverty level

FAMILIES



Over **1,711³** families live in Howard County.

- 108 families live below \Diamond the poverty level³
- 47 of those have 1 or 2 \Diamond children³
- 30 families with 3 to 4 kids live below the poverty level³

ELDERLY



1.4% of the 423 elderly (65+) householders are living below the poverty line³



4.4% of 545 householders 65+ receive SSI benefits and are still below the poverty level³

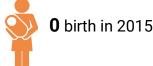
20.7% of all grandparents living in Howard County are responsible for grandchildren under 18 years of age⁵

11

HOWARD COUNTY CHILDHOOD POVERTY

SNAPSHOT

Births to females ages 10-17*



Low birthweights*



5 births 5.6% of all births

Children without health insurance*



123 children 7.8% of all county youth

Children enrolled in Medicaid and CHIP*



340 children 21.6% of all county youth

Child food insecurity*



278 (18.5%) of all children in 2015

SNAP participation among children*



177 (11.2%) of all children

Children eligible for free and reduced meals*



438 (33.7%) of all school-enrolled children for 2015/16 academic year

3- and 4-year-olds enrolled in schools



108 (59.3%) of all 3-4 year olds

Child maltreatment*



1 children 0.6 per 1,000 youth

State wards*



Children in out-of-home care*



Youth arrests ages 17 & under*




For more information on poverty statistics in Hall, Hamilton, Howard, or Merrick counties, contact the Heartland United Way at 308.382.2675, or visit us at heartlandunitedway.org



Heartland United Way



Heartland United Way



*Statistics for Merrick County taken from University of Washington. (2010). Self-Sufficiency Standard Tables [Excel]. Nebraska. Retrieved from http:// selfsufficiencystandard.org/nebraska

FEDERAL POVERTY THRESHOLD



MERRICK COUNTY

POVERTY IN MERRICK COUNTY FOR FAMILIES, CHILDREN, AND ELDERLY

	Population Total ¹	People In Poverty ¹	Percentage In Poverty ¹
Children 17 & Under	1,660	145	8.7%
18 to 64 year-olds	4,414	483	10.9%
65 years and older	1,452	125	8.6%

GENERAL POPULATION



There are **7,793** people in Merrick County².

- 10.9% of all 18 to 64 year olds live below the poverty line³
- **36.7%** of those actively employed live in povertv
- 42 married-couples live below the poverty level

FAMILIES



Over 2,149³ families live in Merrick County.

- 116 families live below \Diamond the poverty level³
- 61 of those have 1 or 2 \Diamond children³
- 17 families with 3 to 4 kids live below the poverty level³

ELDERLY



2.2% of the 439 elderly (65+) householders are living below the poverty line³



6.6% of 647 householders 65+ receive SSI benefits and are still below the poverty level³

69.7% of all grandparents living in Merrick County are responsible for grandchildren under 18 years of age⁵

- ¹U.S. Census Bureau. (2016). POVERTY STATUS IN THE PAST 12 MONTHS. 2012-2016 American Community Survey 5-Year Estimates.
 ²U.S. Census Bureau. (2016). AGE AND SEX. 2012-2016 American Community Survey 5-Year Estimates.
 ³U.S. Census Bureau. (2016). POVERTY STATUS IN THE PAST 12 MONTHS OF FAMILIES. 2012-2016 American Community Survey 5-Year Estimates.
 ⁴U.S. Census Bureau. (2016). EMPLOYMENT STATUS IN THE PAST 12 MONTHS OF FAMILIES. 2012-2016 American Community Survey 5-Year Estimates.
 ⁴U.S. Census Bureau. (2016). EMPLOYMENT STATUS. 2012-2016 American Community Survey 5-Year Estimates.
 ⁵U.S. Census Bureau. (2016). SELECTED SOCIAL CHARACTERISTICS IN THE UNITED STATES. 2012-2016 American Community Survey 5-Year Estimates.

MERRICK COUNTY CHILDHOOD POVERTY

SNAPSHOT

Births to females ages 10-17*



0 birth in 2016

Low birthweights*



3 births **3.1%** of all births

Children without health insurance*



132 children **7.1%** of all county youth

Children enrolled in Medicaid and CHIP*



599 children **32.4%** of all county youth

Child food insecurity*



312 (17.6%) of all children in 2015

SNAP participation among children*



278 (15.1%) of all children

Children eligible for free and reduced meals*



421 (44.8%) of all school-enrolled children for 2015/16 academic year

3- and 4-year-olds enrolled in schools



83 (44.9%) of all 3-4 year olds

Child maltreatment*



State wards*



Children in out-of-home care*



Youth arrests ages 17 & under*



For more information on poverty statistics in Hall, Hamilton, Howard, or Merrick counties, contact the Heartland United Way at 308.382.2675, or visit us at heartlandunitedway.org



Heartland United Way